Up to 120 Minutes Fire Rated



HEAVY-DUTY UP TO 11.5 TONNES STAINLESS STEEL For hard finishes

certifire 🚯

1050 FR Series FLOOR ACCESS COVERS



Heavy duty stainless steel floor access covers for internal and external hard floor finishes where vehicular access is required

FEATURES

- Independently fire rated to BS 476 Part 22, certified for up to 2 hours on integrity and up to 2 hours on insulation with a full C40 concrete infill
- With stone, tile or other non-combustible surface finish fire rated for 2 hours on integrity only
- Covers can be fitted quickly and unobtrusively into all types of hard floor finish: concrete or natural stone
- Unique cover sections are tapered for easy removal, and frame sections give good key to bedding mortar
- Covers are precision-made to avoid distortion
- Double sealed
- Lifting blocks are anchored to the inner frame
- Stainless steel securing bolts are stiletto heel proof
- Up to 11.5 tonne pneumatic tyre wheel load, FACTA C rating as standard, higher ratings on request
- Quality control to BS EN ISO 9001:2000

>> 1050 FR SERIES FLOOR ACCESS COVERS

Size

- Made to measure using the Howe Green patented system
- Manufactured in any size between the stated maximum and minimum dimensions
- Any configuration of ducts and branches can be created

Weight

- The weight of the access cover should be taken into account where ease of handling is an important consideration
- In all cases reference should be made to the Manual Handling Operations regulations 1992, which implement European Directive 90/269/EEC
- If loads are excessive, consideration should be given to the use of hydraulic lifters

Where large covers are necessary, for example over pits containing plant, the main covers can be fitted with small inset covers to allow easy access for routine maintenance. The main covers need then only be removed for major overhauls or plant replacement.



SAFE ACCESS ALL AREAS

1050 FR Series STAINLESS STEEL SINGLE COVER

>>> FLOOR ACCESS COVERS FOR PEDESTRIAN TRAFFIC

Typical floor finishes

• External grade paving slabs including granite and concrete

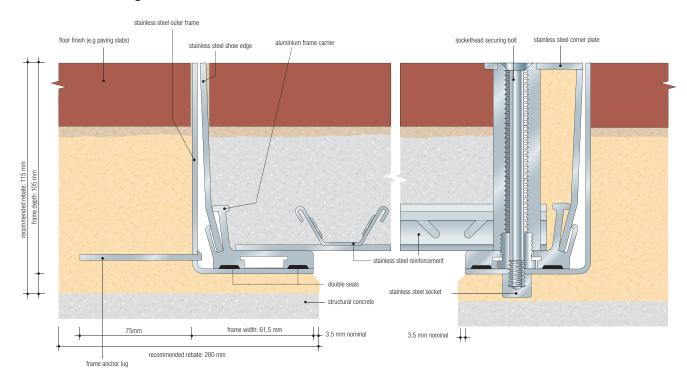
Performance

- FACTA C rating as standard or up to 11.5 tonnes (FACTA D)
- Performance is subject to correct infill and installation
- More information can be found at www.howegreen.com

Options

- Double seal. Inset lifting points
- Stainless steel or steel baseplate and reinforcement

Cross section showing concrete sub-floor



Size

• Overall frame size = clear opening + 130 mm eg 600 x 900 mm clear opening = 730 x 1030 mm overall frame. Subject to correct infill/installation

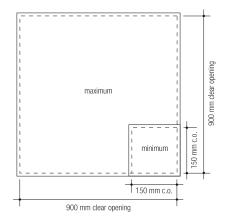
Weight

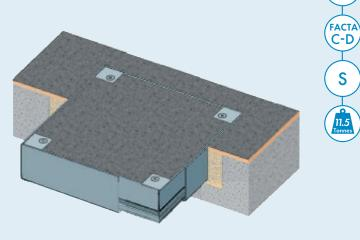
 A 1050 FR Series stainless steel cover when filled with concrete weighs approx. 220kg/m²

Fire Rating Certifire

 Max size 1030mm X 1030mm = 900mm X 900mm clear opening Fire rated to BS 476 PART 22, certified for 2 HOURS on integrity and 2 HOURS on insulation, when filled with C40 concrete in a deadload environment. Certified for integrity only when finished with a tile, slab or stone infill

Maximum / minimum sizes





SS

FR

1050 FR Series STAINLESS STEEL DUCT COVER

>> FLOOR ACCESS COVERS FOR PEDESTRIAN TRAFFIC

Typical floor finishes

• External grade paving slabs including granite and concrete

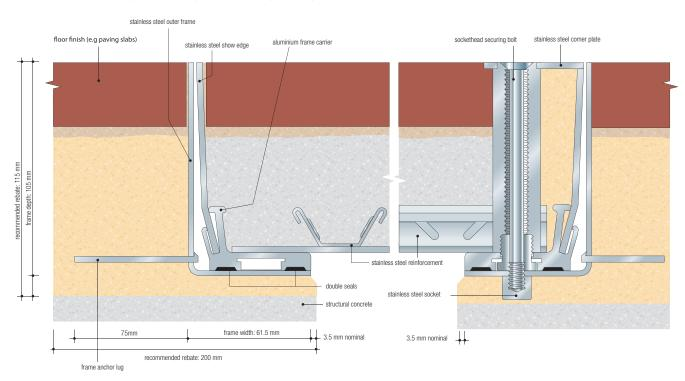
Performance

- FACTA C rating as standard or up to 11.5 tonnes (FACTA D)
- Performance is subject to correct infill and installation
- More information can be found at www.howegreen.com

Options

- Double seal. Inset lifting points
- Stainless steel or steel baseplate and reinforcement

Cross section showing anchor lugs and locking/lifting detail



Size

• Overall frame size = clear opening + 130 mm eg 550 clear opening = 680 mm overall frame width. Subject to correct infill/installation

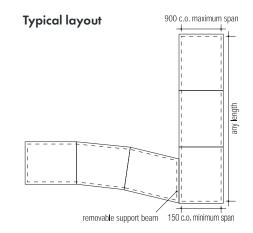
Weight

 A 1050 FR Series stainless steel cover when filled with concrete weighs approx. 220kg/m²

Fire Rating Certifire

• Maximum width 1030 mm, clear opening 900 mm with an unlimited duct run length

Fire rated to BS 476 PART 22, certified for 2 HOURS on integrity and 2 HOURS on insulation, when filled with C40 concrete in a deadload environment. Certified for integrity only when finished with a tile, slab or stone infill



SS

FR

FACTA C-D

D

11.5

1050 FR Series STAINLESS STEEL MULTIPART COVER

>>> FLOOR ACCESS COVERS FOR PEDESTRIAN TRAFFIC

Typical floor finishes

• External grade paving slabs including granite and concrete

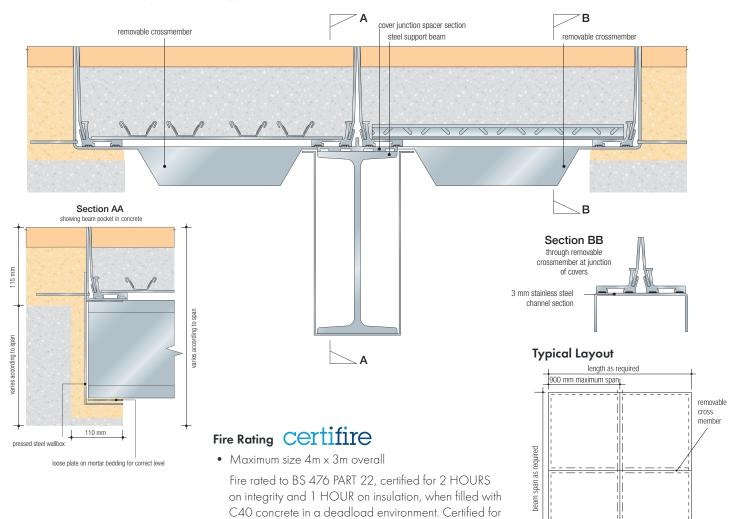
Performance

- FACTA C rating as standard or up to 11.5 tonnes (FACTA D)
- Performance is subject to correct infill and installation
- More information can be found at www.howegreen.com

Options

- Double seal. Inset lifting points
- Stainless steel or steel baseplate and reinforcement

Cross section showing removable support beam and cross members



integrity only when finished with a tile, slab or stone infill

>> CONTACT US

Sales Enquiries +44(0)1920 463 230 info@howegreen.co.uk www.howegreen.com Innovation Drive, Wolverhampton, West Midlands, WV9 5GA, UK.



f

repeat as required

SS

FR

FACTA C-D

Μ

11.5